Technical lights



Catalogue









Mobile work light

TorchLED Torch light

MultiLED 3 Battery lamp

Suprabeam Headlamp

Suprabeam Torch lights

Suprabeam Working lamp



FlashLED 2

Battery light



Page 9



Page 10





Pages 10-11 Pages 12-13

Wall and ceiling light StreamLED 2 Wall and ceiling light

Pages 4-5

BetaLUXX Ceiling light

Pages 6-8



Pages 18-21

Pages 4-17

Pages 18-20

Page 21

LED spotlight

SpotLED FLEX Workplace lights









PrimaLED 2 Floodlight



Pages 23-43

Pages 23-24



Pages 27-28

Page 29

Page 30

Pages 32-33

Applications

Applications



Pages 5, 13, 17, 22, 28, 31, 39

Pages 5, 13, 22, 28, 31, 39

FlexLED LED light strip



Page 14-17

AlphaLUXX LED spotlight DeltaLUXX LED hall lighting fixtures HPL Wide area lighting system







Pages 34-38

Pages 40 - 41

Pages 42-43



FlashLED 2

work and inspection lamp with emergency light function





If the supply voltage of the charging station fails, the light switches on in «emergency light» mode. This is activated at the factory («ON»), but can be changed by pressing the «OFF» switch.

The emergency light function is activated by setting the magnetic switch to the «Emergency Light ON» position.

The swivelling light head is a further advantage; the degree of protection of IP65 (IP54 for the charging station) and the easily understandable film panel are additional positive properties of the product.

Product Features

- The latest Li-Ion technology for a high energy density and maximum service life (up to 1'000 cycles possible)
- GIFAS Battery Management System to monitor and verify all important battery operating parameters
- Up to 14 hours of light depending on the selected operating mode and dimming level:
 - Spot: clustered, wide beam of light
 - Wide: light that illuminates the room
 - Full light: combination of Spot and Wide
 - Emergency light: broadly illuminating light cone
- Memory function = last setting is saved
- Blinking mode
- Robust housing glass fiber reinforced made of polyamide
- Corrosion-resistant charging contacts (spring steel)
- Vertical swivelling light head
- Over-current, temperature and deep discharge protection
- Low self-discharge of the Li-lon battery

	Item no.	Designation
√	861200	FlashLED 2 work and inspection lamp with emergency light function without charging station
√	860026	FlashLED charging station 230 VAC (85-264 VAC), incl. 1.5 m cable and plug Euro
✓	108125	FlashLED charging station BABS 230 VAC (85-264 VAC), incl. 1.5 m cable and plug Euro
√	860027	FlashLED charging station 12-24VDC, with plug-in connection, without cable
√	860028	Charging cable with cigarette plug, L=2m
✓	860029	Charging cable for permanent installation, with plug, L=2 m

✓ From stock, offer subject to prior sale







IP65



Technical data

Operating voltage: 10-42 VDC Electric power supply: Li-lon-Akku 14.4 V 2'600 mAh

Charging time: 5h

Luminous period: Spot (3 LED): 10h

Wide (2 LED): 14h

Full light (5 LED): 5h

Emergency light (5 LED): 5h 5 Power-LED à 3W,

 Tube:
 5 Power-LED à 3W

 cool white 5'000 K

 Light output:
 200 lm - 1'250 lm

Protection category: IP65
Protection class: III

Operating temperature range: -20° to $+45^{\circ}$ C Charging temperature range: 0° to $+45^{\circ}$ C

Dimensions (WxHxD)

Lamp excl. charging station: 252×123×93.4 mm
 Lamp incl. charging station: 323×149×108 mm
 Weight: approx. 1.1 kg

Charging station

Operating voltage: 230 VAC (85-264 VAC)

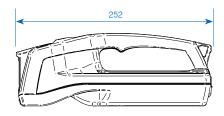
or 12-24 VDC

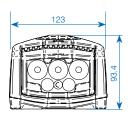
Protection category: IP
Protection class 230 VAC: II
Protection class 12-24 VDC: III

Dimensions (WxHxD): 149×276×95 mm

Weight: 430g

Dimensions





Accessories/spare parts

√	860030	Shoulder	strap	for	FlashL	.ED
----------	--------	----------	-------	-----	--------	-----

✓ 212451 Coloured filter set for FlashLED (red, green, yellow)

√ 861212 Spare battery 14.4 V 2'600 mAh for FlashLED 2

√ 860744 Battery cover with magnetic strip to FlashLED 2

FlashLED 2 charging station 5 fold

FlashLED 2

5-fold charging station





steel, black powder coated

FlashLED 2 in action

Complete 5-fold charging station as a wall-mounted model, with integrated power supply 230 VAC, 52 W incl. connection cable 3 m, 3×1 mm², connector T12, fully ready for connection.

Technical Data

Operating voltage: 230 VAC (88-264 VAC) Protection category: IP20 Protection class:

Dimensions (H×W×D) - charging station: 149×276×95 mm - charging station with light: $149 \times 332 \times 106 \, mm$ 5-fold charging station with light: 760×400×140 mm

Weight

- light: approx. 1.1 kg - charging station: 430 g baseplate: 2.8 kg baseplate with charging station: approx. 5 kg

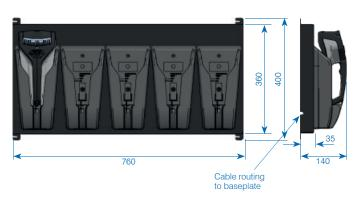
Baseplate:



FlashLED 2 in Shoulder strap

	Item no.	Designation
√	164525	FlashLED 5-fold wall charging station 230 VAC/24 VDC,
		incl. 3 m feed-in cable 3×1.0 mm ² black T12

Dimensions






FlashLED 2 in charging station

✓ From stock, offer subject to prior sale



TorchLED torch light



Features

- memory function
- blinking mode (red)
- compact and robust case
- shock- and vibration proof
- state-of-the-art LED technology
- battery or accu operated (can be equipped with standard AA batteries)

Light mode with 1'900 mAh batteries/acczs

main functions	functions	operating time	
		battery	accu
1 power LED white	– bright light 100%	approx. 6h	approx. 6h
	 bright light dimmed 	> 80 h	> 80 h
	- broad light 100%	approx. 6h	approx. 6h
	 broad light dimmed 	> 80 h	> 80 h
Signal lights with 2 LED	permanentdimmed	> 40 h > 80 h	> 30 h > 60 h

Control element



A ON/OFF (with memory function)

3 Choice of function

Dimensions



√ From stock, offer subject to prior sale

TorchLED torch light

Battery or accu operated







Technical data

Power supply: 4 pcs AA 1.5 V batteries or 4 pcs AA 1.5 V accu cells
Luminous flux: 185 lm (2 LED white full light)
Protection category: IP54

Light source: LED

Equipment: Housing: $2{\times}white/2{\times}red/2{\times}green$

 PA6-housing, with rubber overmolded handle lots (non-slip)

- freestanding

- belt clip (chrome steel)

mechanical resistant

Temperature range:
Dimension (W×H×D):

Weight:

 -20°C to $+45^{\circ}\text{C}$ $68\times115.5\times35\,\text{mm}$ approx. 115 g without cells

	Item no.	Designation
√	860237*	TorchLED torch light yellow, IP54 incl. hand strap, excl. accu/battery
√	860240*	TorchLED torch light yellow, IP54, with magnet incl. hand strap, excl. accu/battery

Accessories/spare parts ✓ 860274 Accu-NiMH, 1.2V/1'900 mAh HR6-AA ✓ 860275 Battery ALKALI, LR& AA 1.5V ✓ 128785 TorchLED wall holder empty, without accessories ✓ 860335 TorchLED belt pouch 12×127×35 mm

*For a TorchLED art. 860274 or 860275 is $4 \times$ needed.



- a) broad light
- b) focused light
- c) red light
- d) green light
- e) green charging indicator

The TorchLED torch light is also available as Ex-version.

TorchLED torch light with emergency light function

Battery operation





TorchLED torch light Swiss Army

Battery or accu operated

Power supply:

Luminous flux:







Technical data

Power supply: Luminous flux: Protection category: Light source:

Equipment:

2×white/2×red/2×green

4 pcs AA 1.2V accu cells

185 lm (2 LED white full light)

Housing: Temperature range: Dimension (W×H×D): Weight:	 PA6-housing, with rubber overmolded handle lots (non-slip) freestanding belt clip (chrome steel) mechanical resistant -20°C to +45°C 68×115.5×35 mm approx. 115 g without cells
In case of power failure, the state of the s	he light turns on automatically (broadligh

IP54

LED

Frotection category.	IF 34
Light source:	LED
Equipment Swiss Army:	2×white/2×red/2×green
Housing:	 PA6-housing, with rubber overmolded
	handle lots (non-slip)
	 freestanding
	 belt clip (chrome steel)
	 mechanical resistant
Temperature range:	-20°C to +45°C
Dimension (W×H×D):	68×115.5×35 mm
Weight:	approx. 115g without cells

	Item no.	Designation
√	860236*	TorchLED EMERGENCY torch light, red, IP54 incl. hand strap, excl. accu-NiMH
√	860239*	TorchLED EMERGENCY torch light, red, IP54 incl. hand strap and magnetic strip, excl. accu-NiMH

	Accesso	ries/spare parts
✓	860274	Accu-NiMH, 1.2V/1'900 mAh HR6-AA
✓	128785	TorchLED wall holder empty, without accessories

^{*}For a TorchLED torch emergency light with battery, art. 860274 is $4 \times$ needed.

	Item no.	Designation
√	860602*	TorchLED torch light Armee, yellow olive, IP54 incl. hand strap, excl. accu/battery

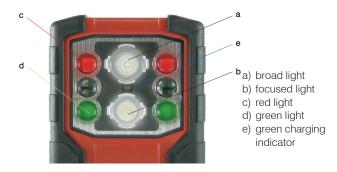
4 pcs. AA 1.5V batteries or

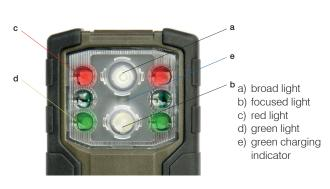
4 pcs. AA 1.2V accu cells

185 lm (2 LED white full light)

Accessories/spare parts 860274 Accu-NiMH, 1.2V/1'900 mAh HR6-AA 860275 Battery ALKALI, LR& AA 1.5V 128785 TorchLED wall holder empty, without accessories 860335 TorchLED belt pouch 12×127×35 mm √ 168655 Magnetic strip for stuck on bracket 20×2×60 mm

^{*}For a TorchLED Swiss Army with battery, art. 860274 or 860275 is 4×needed.





✓ From stock, offer subject to prior sale



TorchLED charging station

for description accu











TorchLED Emergency in a construction site cabinet

Technical data

Contacts:

Charging time:

100-240 VAC/12-48 VDC Operating voltage Power supply: 700mA charging current Protection category: IP44 Protection class:

- 100-240 VAC: - 12-48VDC: Ш Housing: - ABS

- wall or table mounting possible

- lamp retaining clip spring steel, gold plated at 1'900mAh cells max. 4h $0^{\circ}C$ to $+40^{\circ}C$

Temperature range: Dimension (W \times H \times D):

- Charging station: 86.6×79.6×44 mm - 5-fold charging station: 500×220×125 mm



TorchLED wall charging station 5-fold, Item no.: 130407



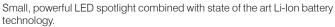


Applications TorchLED wall charging station 5-fold

	Item no.	Designation
√	130407	TorchLED 5-fold charging station 100-240VAC/5×700 mA, IP20 incl. 3 m lead 3×1,0 mm² black plug T12
√	861085	TorchLED charing station, 12-48 VDC, IP44 with DC/DC-converter, incl. 1.5 m cable with cigarette plug
✓	860276	TorchLED charging station, 230 VAC/12-48 VDC, IP44, incl. 1.5 m cable and Euro plug
✓	860440	TorchLED charging station 12-48 VDC/700 mA, IP44, with 1.5 m cable without plug

MultiLED 3 rechargeable battery-operated luminaire with magnet holder







LED power: 17W Luminous flux: 2'000 lm

Electric power supply: Li-lon 6.4 Ah/7.4 VDC

Luminous period

Mode 100%: approx. 5h
Mode 50%: approx. 10h
Charging time: approx. 5h
Charging indicator

 $\mbox{with green LED} = 100\,\%$ Beam angles: $\mbox{Flood } 90^{\circ}$

Beam angles: Flood 90 Protection category: IP54

Weight incl. accu: approx. $850 \, \mathrm{g}$ Dimensions (L×W×H): $237 \times 120 \times 115 \, \mathrm{mm}$ Operating temperature range: $-20^{\circ}\mathrm{C}$ to $+30^{\circ}\mathrm{C}$ Charging temperature range: $+10^{\circ}\mathrm{C}$ to $+30^{\circ}\mathrm{C}$

Casing: plastic blue/black rubberised,

impact-resistant
Light unit: aluminum black
Toggle mode: 100%, 50%, flash, off

Additional characteristic

features: Base socket with $4 \times$ magnet 50N

bracket/suspension bracket pivoting 180° USB socket 5× VDC 2A

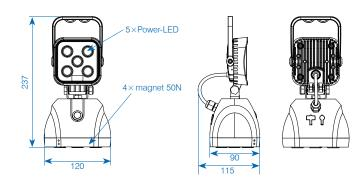
Charging unit: 230 VAC 50/60 Hz IP20 KFZ 12/24 VDC/

8.4 VDC with cigarette plug optional 5-fold charging adapter 230 VAC

Capacity indicator:

- green: >65% - yellow: 25-65% - red: 10-25% - red flash: <10%





	Item no.	Designation
√	841113	MultiLED 3 battery light 6.4 mAh/7.4 V, 17 W, 6'500 K, incl. charger 230 VAC and car adapter
	841114	Charger 230 VAC
	840618	Charger 230 VAC 5-fold
	841115	Charger 12/24VDC
	841117	Spare battery 6.4Ah/7.4VDC

Headlamp/Torch light Suprabeam



Headlamp - suprabeam®

Suprabeam S4 rechargeable



Technical Data

Material housing: Hi-Tech plastic Headband: Adjustable to 50-70 cm

136g Weight incl. battery: Protection category: IP68

-20°C to +35°C Operating range of temperature: Li-Po 1'400 mAh Power source: 100 m

Bright wide: Light power levels/luminous period:

750 lm/5 h 30 min - medium: 250lm/8h - low: 75 lm/18 h

Suprabeam V3pro rechargeable



Technical Data

Material housing: Hi-Tech plastic composite

with high strength aluminum Adjustable to 50-70 cm

Headband:

Weight incl. battery: 184g Protection category: IPX4

Operating range of temperature: -20°C to +50°C Li-Po 2'800 mAh Power source: 245 m

Bright wide: Light power levels/luminous period:

1'000lm/3h - max: 180lm/8h - medium:

- dimmung: 6lm-300lm/max. 225h

	Item no.	Designation
✓	860947	Headlamp LED Suprabeam V3pro rechargeable 1'000 lm, incl. 1×Li-Po accu, USB cable
√	860707	Headlamp LED Suprabeam S4 rechargeable,

	Accessor	ccessories/spare parts					
√	216788	Spare battery Li-Po for Suprabeam S4 rechargeable					
√	860709	Spare accumulator Li-Po for Suprabeam V3pro rechargeable					
√	216790	Helmet Clip for Suprabeam S4 rechargeable					
√	217308	Helmet Clip-Set for Suprabeam S4 rechargeable					
√	227473	Silicone headband black for					

✓ From stock, offer subject to prior sale

Torch light - Suprabeam®

Suprabeam Q1r



Technical Data

Material housing: High strength aluminum, anodised

Dimensions (Lר): 141.5mm $\times 15$ mm

Weight: Protection category: IP20

Operating range of temperature: -20°C to +50°C 1×Li-Po 720 mAh Power source:

Bright wide: 100 m

Light power levels:

- max: 550 lm - dimming: 125 lm - 6 lm

Luminous period:

- max: - low dimming: 50 h

Suprabeam Q3r



Technical Data

Material housing: High strength aluminum, anodised

Dimensions (Lר): 122 mm × 26.5 mm

Weight mit Akku: 130 g Protection category: IP68

Operating range of temperature: -20°C to $+50^{\circ}\text{C}$ Li-Ion 3'000 mAh Power source:

Bright wide: 200 m

Light power levels:

1'100 lm - max: - dimming: 600 lm - 6 lm

Luminous period:

1 h 45 min – max: - low dimming: 300 h

	Item no.	Designation
√	861241	Torch light LED Suprabeam Q1r 550 lm incl. 1×Li-Po accu, USB-C cable
√	861242	Torch light LED Suprabeam Q3r, 1'100 lm, incl. 1×Li-lon accu, USB-C cable

Accessories/spare parts

√	250023	Spare battery	Li-lon for	Suprabeam	QЗr
----------	--------	---------------	------------	-----------	-----

√ 861244 Signal cone orange for Q3r

Torch light - Suprabeam®

Suprabeam M6xr



Technical Data

Material housing: High strength aluminum, anodised Dimensions ($L \times \emptyset$): 110 mm \times tube 23 mm, head 32 mm

Weight: 114g Protection category: IP68

Operating range of temperature: -20°C to +50°C Power source: Li-lon 3'000 mAh

Bright wide: Mixed beam 30°/70°/165 m

Light power levels:

max: 2'000 lmdimming: 600 lm-6 lm

Luminous period:

- max: 2h 15 min- dimming: 2h 30 min - 260 h

Suprabeam Q3classic





Technical Data

Material housing: High strength aluminum, anodised

Dimensions (L \times Ø): 115.3 mm \times 26.5 mm

Weight: 96g Protection category: IPX8

Operating range of temperature: -20°C to +50°C Power source: 3×AAA

Bright wide: 210 m Light power levels: 330 lm Luminous period: 20 h

	Item no.	Designation
√	860804	Multifunction lamp LED Suprabeam M6xr, 2'000 lm incl. 1×Li-lon accu, USB-C adapter, headband, quick-release fastener, integrated magnetic base
√	860703	Torch light LED Suprabeam Q3classic, 330 lm incl. 3×AAA batteries and belt pouch

Accessories/spare parts ✓ 860805 Spare battery Li-lon for Suprabeam M6xr ✓ 861243 Charger 4-fold (set with 4 batteries) for Suprabeam M6xr ✓ 021811 Battery LR03 AAA/1.5V (apiece)

Suprabeam Q5xrs defend



Technical Data

Material housing: High strength aluminum, anodised

Dimensions (L× \varnothing): 161 mm×39 mm

Weight: 182g Protection category: IPX4

Operating range of temperature: -20°C to +35°C Power source: Li-lon 3'300 mAh

Light power levels:

- max: 2'000 lm - medium: 400 lm - low: 50 lm - strobe: 10 Hz

Luminous period:

max: 1 h 15 minmedium: 3 h 30 minlow: 28 h

Item no. Designation

√ 861099 Torch light LED Suprabeam Q5xrs defend 2'000lm incl. 1×Li-lon accu, USB-C cable

Accessories/spare parts

✓ 861044 Spare battery Li-lon 3'300mAh

for Suprabeam Q5xrs defend

860708 Signal cone orange for Q5xrs defend



Suprabeam W4r



Technical Data

Material housing: Aluminium, Plastic Dimensions (L×W×H): 236.6×266×59 mm

1'355 g Weight: IP65/IK07 Protection category: Operating range of temperature: -10°C to +40°C

Li-lon 11 V, 5'200 mAh, 57.2 Wh Power source:

Colour temperature: 6'500 K 80 m Light range:

Light output levels:

- high: 4'400 lm 2'200 lm - medium: 1'100 lm - low:

Luminous period:

- high: 1 h 30 min 3h 15 min - medium: - low: 6h 30 min

Operation with cable (230 V)/with battery Special features:

Suprabeam D4r





Technical Data

Material housing: Plastic

Dimensions (L \times W \times H): 116×101×41.5 mm

400 g Weight incl. battery: Protection category: IP65/IK07 Operating range of temperature: -10°C to +40°C

Power source: Li-lon 3.7 V, 5'200 mAh, 19.24 Wh

Colour temperature : 6'500 K

Light range:

– Flood light: 45 m Spot light: 125 m

Light output levels:

- high: 1'400 lm - medium: 900 lm - low: 450 lm - Spot light: 400 lm

Luminous period:

3h - high: - medium: 4h 15 min - Spot light: 6h 30 min Special features: Magnetic bracket

	Item no.	Designation
√	860832	Working lamp Suprabeam W4r 4'400 lm, 1×Li-lon accu, USB-C adapter
√	860831	Working lamp Suprabeam D4r 1'400 lm, 1×Li-lon accu, USB-C adapter

Suprabeam W6r





Technical Data

Material housing: Plastic

Dimensions (L×W×H): $288 \times 176 \times 131 \, \text{mm}$

2'410g Weight: IP54/IK07 Protection category: Operating range of temperature: -10°C to +40°C

Li-lon 14.8 V, 5'200 mAh, 76.96 Wh Power source:

Colour temperature : 5'700 K 80 m Light range:

Light output levels:

– max: 4'600 lm - high: 3'000 lm - medium: 1'500 lm 750 lm – low:

Luminous period:

2h 15min - max: - high: 3 h 30 min - medium: 7h - low:

Special features: - External battery with powerbank

function slewable 180°

	Item no.	Designation
√	860835	Working lamp Suprabeam W6r 4'600 lm,

Accessories





Item no. 860836



Item no. 860834

	Accessories/spare parts					
✓	860833	Tripod Suprabeam for W4r/W6r height 0.73-1.65 m				
√	860834	Magnet holder Suprabeam for W4r				
✓	860836	Spare battery Li-Ion 5.2 Ah 14.8 V for Suprabeam W6r				

Working lamp - suprabeam®



Technical Data

 $\begin{array}{ll} \text{Material housing:} & \text{Aluminium, 2K plastic} \\ \text{Dimensions (L} \times \text{W} \times \text{H}): & 220.6 \times 46 \times 66.5 \, \text{mm} \end{array}$

Weight: 373 g Protection category: IP54/IK07 Operating range of temperature: -10° C to $+40^{\circ}$ C

Power source: Li-lon 3.7 V, 2'600 mAh, 9.62 Wh

Colour temperature : 6'500 K

Light output levels:

Top light: 120 lmdimming: 700-60 lm

Luminous period:

- Top light: 10h - dimming: 2-16h Special features: - hook

- magnetic foot

	Item no.	Designation
√	860829	Working lamp Suprabeam I2r 700 lm, 1×Li-lon accu, USB-C adapter





FlexLED – LED light strip on cable reel or reel



FlexLED - 2-sided LED light strip on cable reel or reel





Handle with integrated elastic band to lock the cable reel



Light colour variants





Our FlexLED LED light strip not only enables you to save energy when using temporary lighting installations but also an enormous amount of time as a result of the easy set-up and disassembly.

This LED light strip is covered by a durable PVC tube and guarantees absolute flexibility and an extremely high light output without casting shadows. The protection category of IP65 means that it can be used indoors and outdoors.

The mains connection is made using the supplied connection cable. The FlexLED light stripe can be connected quickly and easily and thus be extended to a maximum length of 100 m.

Product features

The LED stripe 2-sided is supplied ready for connection with 25 meters on a cable reel or 5 resp. 10 meters on reel unit.

Technical Data

LED:

LED strip double-sided
(2×180 LEDs/m)

System performance:
13W/m (10W/m*)
Light efficiency:
1'500lm/m (1'300lm/m*)
Light colours:
white 3'000 K/4'000 K,
red, green, blue

Beam angles:
240° (120° per side)

Operating life: > 30'000h
Protection category: IP65
Impact resistance: IK10

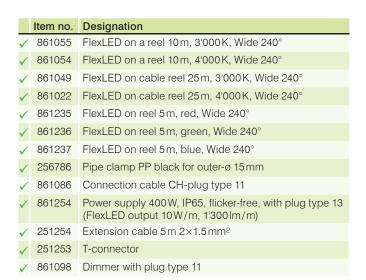
Operating temperature range: -20°C to +50°C

Weight reel with

- 5m: approx. 1.2kg
- 10m: approx. 2.3kg
Weight cable reel with 25m: approx. 6.2kg
Dimensions light strip (L×W): 16×8mm
Length: 5m/10m/25m

5m/10m/25m (extendable to max. 100m)

Connection cable: 1.5 m 2×1.5 mm² rubber cable with CH-plug IP55 type 11





Strictly observe the operating instructions included with the products!

^{*} flicker-free in combination with power supply unit (art. no. 861254)

[✓] From stock, offer subject to prior sale

FlexLED – LED light strip on cable reel or reel

FlexLED - one-sided LED light strip on reel







Item

no.

Designation



Our FlexLED LED light strip not only enables you to save energy when using temporary lighting installations but also an enormous amount of time as a result of the easy set-up and disassembly.

This LED light strip is covered by a durable PVC tube and guarantees absolute flexibility and an extremely high light output without casting shadows. The protection category of IP65 means that it can be used indoors and outdoors.

The mains connection is made using the supplied connection cable. The FlexLED light stripe can be connected quickly and easily and thus be extended to a maximum length of 100 m.

✓	861207	FlexLED on a reel 25 m, 3'000 K, Wide 120°
√	861206	FlexLED on a reel 25 m, 4'000 K, Wide 120°
√	244658	Fastening set (50 clips / 100 screws)
√	256786	Pipe clamp PP black for outer-ø 15 mm
✓	861086	Connection cable CH-plug type 11
√	861254	Power supply 400W, IP65, flicker-free, with plug type 13 (FlexLED output 10W/m, 1'300lm/m)
✓	251254	Extension cable 5 m 2×1.5 mm ²
√	251253	T-connector
✓	861098	Dimmer with plug type 11

Product features

The LED stripe one-sided is supplied ready for connection with 25 meters on reel.

Technical Data

LED: LED strip one-sided

(180 LEDs/m) 12W/m (10W/m*)

System performance: Light efficiency: 1'500 lm/m (1'300 lm/m*)

Light colour: 3'000K/4'000K Beam angles: 120° one-sided Operating life: > 30'000 h Protection category: IP65 Impact resistance: IK10

Operating temperature range: -20°C to $+50^{\circ}\text{C}$ Weight reel with 25 m: 4kg approx. Dimensions light strip (L×W): 16×8 mm Length:

(extendable to max. 100 m)

Connection cable: 1.5 m 2×1.5 mm² rubber cable with CH-plug IP55 type 11



Strictly observe the operating instructions included with the products!

✓ From stock, offer subject to prior sale

^{*} flicker-free in combination with power supply unit (art. no. 861254)



FlexLED - Emergency battery pack (optional)



Product features

The FlexLED can continue to be operated with reduced brightness for up to a maximum of 2 hours with the emergency battery pack in the event of a power failure.

The battery charge level can be displayed by actuating the light.

It has an internally built-in battery charge protection with protection against overcharging and deep discharge.

The emergency battery pack is supplied with an IP55 Type 13 plug and connector





Technical Data

Output: 50W

Emergency operation

120 min

rechargeable battery: Battery level:

Display via indicator light

Connected power: max. 1'500W Input voltage: 100-277V AC Output voltage: 175 DC

Battery: 22.2V 6'000 mAh Li-lon battery

Charging time: > 8 h (80%)
Emergency trigger time: <1 s
Protection category: IP65
Impact resistance: IK08

Temperature range: -10°C to +45°C

Connection cable: 1.5 m 3×1.5 mm² rubber cable

with plug and connector IP55 type 13

Emergency operation brightness one-sided LED light strip:

25 m: 20% 300 lm/m 50 m: 10% 150 lm/m

Emergency operation brightness 2-sided LED light strip:

10 m: 30% 450 lm/m 25 m: 20% 300 lm/m 50 m: 10% 150 lm/m

Battery status query:

With the emergency function switched on, briefly press the illuminated pushbutton to indicate the power supply.

Number of red light flashes (flashing):

 $1 \times = 0\% - 20\%$ remaining power $2 \times = 20\% - 40\%$ remaining power $3 \times = 40\% - 60\%$ remaining power $4 \times = 60\% - 80\%$ remaining power $5 \times = 80\% - 100\%$ remaining power

Item no	Designation
item no.	Designation

√ 861052 FlexLED emergency battery pack

[✓] From stock, offer subject to prior sale



Dam wall Grande-Dixence



Christmas market Fiastenau



Roof lighting



Implenia Switzerland, ARGE Gotthard



Zermatt tunnel



Construction site Bitsch VS









Pluggable





Direct connection













Technical Data

Input voltage: 198-264 VAC (176-264 VDC) System performance: 20W/35W/55W Luminous flux: 2'121 lm/4'245 lm/7'102 lm Light efficiency: 106 lm/W/121 lm/W/129 lm/W 4'000K/5'000K (3'000K on request) Colour temperature:

Incide of CRI: Ra > 80 Beam angles LED: 120°

Operating life: L70 B10 > 50'000h

Protection category:

IP66/IP69 - direct connection: - direct connection*: IP67 IP66 - pluggable:

Impact resistance:

– direct connection: IK10 – pluggable: IK08 Protection class: Ш

Operating range of temperature: -25° C to $+40^{\circ}$ C Material housing / tube: PMMA acrylic glass 2.07 kg/3.20 kg/4.34 kg Weight: Housing colour:


cover cap anthracite RAL7016/ tube transparent frosted (satinised)

*IP67: For temporary immersion, protected with moulded end caps and moulded connection cable


Product features

- high efficiency and uniformity of illuminance
- robust and impact-proof
- energy-saving (low power/energy consumption with high light power)
- easy installation
- wide range of products
- suitable for use in the harshest environments (tunnels, sewage treatment plants, chemical industry)
- plug-in design or with screwed cable glands for direct connection
- through-wiring available for all models

Dimensions



StreamLED 2 - direct connection



StreamLED 2 - pluggable

	on our need a praggasio						С		
	Item no.	Output	Illuminant	Luminous flux	Light colour	Operating voltage	A mm	B mm	C mm
✓	860660	20 W	LED	2'121 lm	4'000 K	230 VAC	479	719	786
✓	860661	20 W	LED	2'121 lm	5'000 K	230 VAC	479	719	786
✓	860662	35 W	LED	4'245 lm	4'000 K	230 VAC	958	1'198	1'265
✓	860663	35 W	LED	4'245 lm	5'000 K	230 VAC	958	1'198	1'265
✓	860664	55 W	LED	7'102 lm	4'000 K	230 VAC	1'437	1'677	1'744
√	860665	55 W	LED	7'102 lm	5'000 K	230 VAC	1'437	1'677	1'744

StreamLED 2 - direct connection

	Item no.	Output	Illuminant	Luminous flux	Light colour	Operating voltage	A mm	B mm	C mm
✓	860666	20 W	LED	2'121 lm	4'000 K	230 VAC	479	719	751
✓	860667	20 W	LED	2'121 lm	5'000 K	230 VAC	479	719	751
✓	860668	35 W	LED	4'245 lm	4'000 K	230 VAC	958	1'198	1'230
✓	860669	35 W	LED	4'245 lm	5'000 K	230 VAC	958	1'198	1'230
✓	860670	55 W	LED	7'102 lm	4'000 K	230 VAC	1'437	1'677	1'709
✓	860671	55 W	LED	7'102 lm	5'000 K	230 VAC	1'437	1'677	1'709

^{*}The overall size is increased by approx. 20 mm in the chain design (cable on each side). The cover cap is included in the scope of supply.

[✓] From stock, offer subject to prior sale





with cable gland and connection cable 30 cm











Technical Data

Input voltage: 230 VAC
System performance: 35 W/55 W
Luminous flux: 3'997 Im/6'730 Im
Light efficiency: 113 Im/W/123 Im/W

Incide of CRI: Ra > 80

operating life: L70 B10 > 50'000h

Protection category:

- direct connection:- direct connection*:IP67 IP69

Impact resistance:

- direct connection: IK10 Protection class: II

Operating range of temperature: -25° C to $+40^{\circ}$ C Colour temperature: $3'000 \, \text{K}/4'000 \, \text{K}/5'000 \, \text{K}$

Beam angles LED: 120°

Material housing / tube: PMMA acrylic glass

Housing colour: cover cap anthracite RAL7016/

tube transparent frosted (satinised)

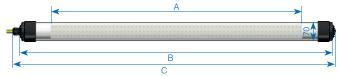
*IP67: For temporary immersion, protected with moulded end caps and moulded connection cable

Product features

- high efficiency and uniformity of illuminance
- robust and impact-proof
- energy-saving (low power/energy consumption with high light power)
- easy installation
- wide range of products
- suitable for use in the harshest environments (tunnels, sewage treatment plants, chemical industry)
- version single-sided with connection cable 30 cm (5 poles)
- through-wiring available for all models

Dimensions

StreamLED 2 DALI with connection cable 30 cm



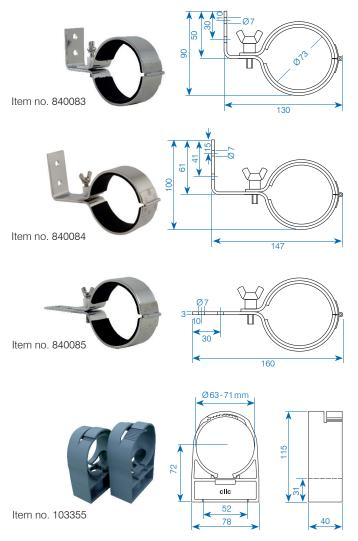
StreamLED 2 - DALI

	Item no.	Output	Illuminant	DALI	Luminous flux	Light colour	Operating voltage	A mm	B mm	C mm
	860902	35 W	LED	1	3'997 lm	3'000 K	230 VAC	958	1'198	1'230
√	860904	35 W	LED	1	3'997 lm	4'000 K	230 VAC	958	1'198	1'230
√	860906	35 W	LED	1	3'997 lm	5'000 K	230 VAC	958	1'198	1'230
	860903	55W	LED	2	6'730 lm	3'000 K	230 VAC	1'437	1'677	1'709
√	860905	55 W	LED	2	6'730 lm	4'000 K	230 VAC	1'437	1'677	1'709
√	860907	55 W	LED	2	6'730 lm	5'000 K	230 VAC	1'437	1'677	1'709

^{*}The overall size is increased by approx. 20mm in the chain design (cable on each side). The cover cap is included in the scope of supply.

StreamLED accessories





	Accesso	ries/spare parts
√	185329	BetaLUXX/StreamLED 2 extension cable 2×1.5 mm ² , L=2.5 m, incl. plug and connector
√	188951	BetaLUXX/StreamLED 2 extension cable 2×1.5 mm ² , L=3 m, incl. plug and connector
✓	188952	BetaLUXX/StreamLED 2 extension cable 2×1.5 mm ² , L=5 m, incl. plug and connector
√	187542	BetaLUXX/StreamLED 2 connection cable $2\times1.5\text{mm}^2$, L=5m, incl. plug T12 and connector
✓	860481	BetaLUXX/StreamLED 2 connection cable $2\times1.5\text{mm}^2$, L= 2.5m single-sided with connector
√	860482	$\label{eq:betaLUXX/StreamLED 2 connection cable 2 \times 1.5 mm^2$,} \\ L=5 m, single\text{-sided with connector}$
✓	183681	Plug 2P, 17.5 A, 250 VAC, IP68 for cable Ø7-12 mm
✓	183680	Connector 2P, 17.5 A, 250 VAC, IP68 for cable Ø7-12 mm
✓	036791	Cable H07RNF, 2×1.5 mm², black, Ø11 mm
√	840083	Holder A4, Ø70 mm/wall mounting, angled 130 mm
✓	840084	Holder A4, Ø70 mm/wall mounting, angled 147 mm
√	840085	Holder A4, Ø70 mm/attachment fitting straight, 160 mm
✓	103355	Clamp plastic, Ø 63-71 mm
✓	136624	Cover cap, with cable gland M20×1.5 mm, plastic anthracite
√	148225	Cover cap, with locking device M20×1.5 mm, plastic anthracite





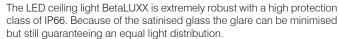












The supplied mounting clips simplify installation.

Because of this characteristics the BetaLUXX is versatile for utilisation in the industry and other fields harsh environments.

Technical Data

Voltage: 198-264 VAC (176-264 VDC) LED power: 20W/35W/55W

Luminous flux: 1'964 lm/3'929 lm/6'574 lm Light efficiency LED: 98.2 lm/W/112 lm/W/120 lm/W

Colour rendering index: Ra > 80 Operating life LED: L70/B10 > 50'000 h

IP66 Protection category: Impact resistance: IK10 Protection class: Ш

Operating range of temperature: –25°C to +40°C Colour temperature: 3'000 K/4'000 K/5'000 K

Beam angles: 120° Material housing: Aluminium Housing colour: grey Cover:

polycarbonate

UV resistance, halogen-free

Weight:

1'190 g - 20: - 40: 2'024g - 60: 2'857g

Dimensions H×L×W:

570×69.3×59.6mm - 20: 1'046×69.3×59.6 mm - 40: - 60: 1'524×69.3×59.6 mm Input voltage: Connection cable (not included with the lighting fixture)

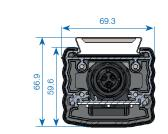
BetaLUXX complete with plug and connector

	3'000 K		4'000K		5'000 K	Designation
✓	860627	✓	860626	✓	860616	BetaLUXX 20, 230 VAC, 1'964 lm
√	860628	√	860614	✓	860470	BetaLUXX 40, 230 VAC, 3'929 lm
✓	860629	✓	860615	✓	860480	BetaLUXX 60, 230 VAC, 6'574 lm
				√	860645	BetaLUXX 40, 230 VAC, 3'929 Im for Internation Food Standard

Features

- high efficiency and uniformity of illuminance
- robust
- power-saving (low power/energy consumption with high light power)
- easy mounting with mounting clip (included in delivery)
- stainless spring steel (1.4301) mounting bracket
- pluggable
- with feed-through wiring

Dimensions





Accessories/spare parts

√	185329	BetaLUXX/StreamLED 2 extension cable 2×1.5 mm ² , L=2.5 m, incl. plug and connector
✓	188951	BetaLUXX/StreamLED 2 extension cable 2×1.5 mm ² , L=3m, incl. plug and connector
✓	188952	BetaLUXX/StreamLED 2 extension cable 2×1.5 mm², L=5m, incl. plug and connector
✓	187542	BetaLUXX/StreamLED 2 connection cable $2\times1.5\text{mm}^2$, L=5 m, incl. plug T12 and connector
✓	860481	BetaLUXX/StreamLED 2 connection cable 2.5 m 2×1.5 mm² single-sided with connector
√	860482	BetaLUXX/StreamLED 2 connection cable 5 m 2×1.5 mm² single-sided with connector
✓	183681	Plug 2P, 17.5 A, 250 VAC, IP68, for cable Ø7-12 mm
✓	183680	Connector 2P, 17.5 A, 250 VAC, IP68, for cable Ø7-12 mm
✓	036791	Cable H07RNF, 2×1.5 mm², black, Ø11 mm
✓	860632	BetaLUXX mounting bracket with screw locking for vertical mounting (2 piece per light)

✓ From stock, offer subject to prior sale





StreamLED 2: Customer/installation engineer: BLS Netz AG EPRO TRAFFIC GmbH: Electrical engineer



StreamLED 2



BetaLUXX



BetaLUXX



BetaLUXX



BetaLUXX

SpotLED FLEX Workplace light







SpotLED with flex hose 200 mm









The work lamp SpotLED FLEX proves for a good view in every situation, it is a highly effective, small and compact light source. This lamp provides light as needed, safe and comfortable.

Thanks to latest LED technology, SpotLED FLEX is a very energy-efficient, long lasting lighting in commercial, industrial and indoor and outdoor areas.

The SpotLED FLEX is extremely robust, can be rotated and turned and offers therefore a wide variety of applications for the right light.

Our standard range includes lengths of 300 mm to 600 mm, but obviously we are manufacturing also other models, concerning optics, light colour, length of flex hose (on request).

We also offer a wide assortment of accessories, from magnetic clamp right up to the protective grid.

Features

- small spotlight in modern design
- brackets made of stainless steel V2A, powder-coated
- thanks to vibration-proof LED technology, the maintenance costs are lower than with conventional lighting

Technical Data

Operating voltage: 230 VAC Power consumption: 115 mA

5 PowerLED à 3W Lamps: Light temperature: 6'000 K (cool white) Beam Angles: Spot/Medium

Protection category: IP54 (without plug-in power pack)

Protection class: Ш

Surface temperature: max. +55°C Temperature range: -30° C up to $+45^{\circ}$ C

Material housing: made of die cast aluminum, black coated

Material flex hose: steel, black coated Material adapter: steel, black coated

Connection cable: 1.8 m, 2×0.5 mm² (PUR-cable)



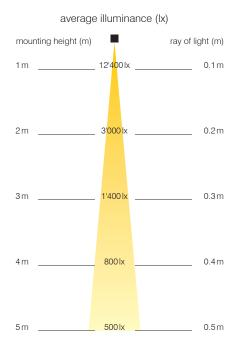
- 1 Housing with cooling fins: for optimum cooling
- LED
- 3 Locking screw
- Flex hose
- 5 On/Off





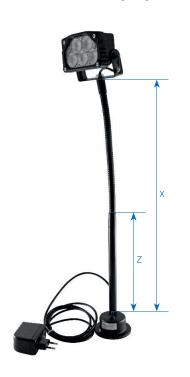
SpotLED FLEX - Spot

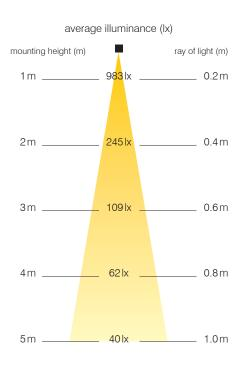
Lighting scheme



SpotLED FLEX - Medium

Lighting scheme





Our standard range Spot

SpotLED FLEX black, cool white, cable 1.8 m, plug-in power pack 230 VAC/18 VDC

Item no.	length mm (X)	this adapter mm (Z)	flex hose mm (Ø)
116285	300 mm	-	14 mm
116287	400 mm	-	14 mm
117613	500 mm	200 mm	14 mm
116295	600 mm	-	15 mm

Other models and types on request.

Our standard range Medium

SpotLED FLEX black, cool white, cable 1.8 m, plug-in power pack 230 VAC/18 VDC

	Item no.	length mm (X)	this adapter mm (Z)	flex hose mm (Ø)
✓	116284	300 mm	-	14 mm
✓	116286	400 mm	-	14mm
	117611	500 mm	200 mm	14mm
✓	116294	600 mm	-	15 mm

Other models and types on request.

	Accesso	Accessories/spare parts							
✓	110427	Plug-in power pack 230 VAC / 18 VDC, 1'200 mA incl. connection cable 1.8 m, black							
√	024315	Magnetic clamp black ø86/20 mm, with bore ø6,5 mm, force = 540 N							
✓	104508	Protective glass (cover) polycarbonate							
√	104431	Protective grid V2A							
✓	109212	Wing screw plastic M5×10 mm							









Item no. 024315



Item no. 109212

[✓] From stock, offer subject to prior sale

SpotLED 24







The high-performing and energy-efficient SpotLED spotlights with state-of-the-art LED-technology offer a wide range of applications for interior and exterior lighting.

The housing material (cast aluminium) can be individually combined with the other components (LED, optics, colours) and can be used for a wide variety of lighting purposes.

Whether used outdoors on transportation or work vehicles (construction, agriculture, cleaning, waste disposal, snow cats) or in the garden and on storefronts – the SpotLED puts things in the right light.

There are also many applications for indoor lighting for rooms and work-spaces.

Features

- small spotlight in modern design
- housing made of die cast aluminum
- available in two housing colours: silver and black
- brackets made of stainless steel V2A, powder-coated
- light source: 5 Power-LED
- various beam angles (different optics)
- works perfect even at low temperatures, no flickering
- dimming with potentiometer possible (500 kOhm positive logarithmic)
- thanks to vibration-proof LED technology, the maintenance costs are lower than with conventional lighting

Technical Data

Operating voltage: 12-30 VDC, (24 VAC upon request)
Power consumption: 500 mA@24 VDC, 950 mA@12 VDC

Lamps: 5 Power LED System performance: 10 W

Luminous flux: 750 lm

Light colours: warm white 3'000 K cool white 6'000 K

Protection category: IP67
Protection class: III

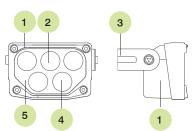
Surface temperature: max. 55°C
Temperature range: -30°C to +45°C

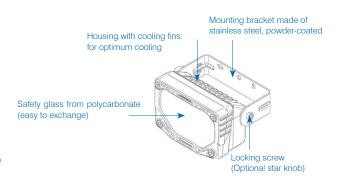
Weight: 348 g



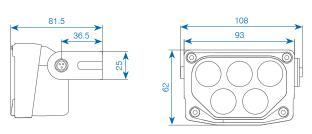
Set up SpotLED

- 1. Housing
- 2. Optics
- 3. Mounting bracket
- 4. Power-LED
- 5. Safety glass





Dimensions



Connection diagram



- 1 = brown (Wire number 1) + 24VDC
- 3 = blue (Wire number 3) optional connection for «dimmer»
- 4 = black (Wire number 2) 24 VDC



SpotLED with fixed connection

Cable PUR $3\times0.25\,\text{mm}^2$, black, length $5\,\text{m}$, 2nd page unedited



	Item no. Cool white	Item no. Warm white	Version SpotLED	Housing Colour	Optics
✓	131064	131068	Wide	silver	5×67°
	131065	131069	Wide	black	5×67°
✓	039636	104967	Medium	silver	5×38°
✓	039637	104970	Medium	black	5×38°
√	039643	104976	Spot	silver	5×10°
✓	039644	104977	Spot	black	5×10°

SpotLED with built-in connector IP67



	Item no. Cool white		Item no. Warm white	Version SpotLED	Housing Colour	Optics
	131040		131044	Wide	silver	5×67°
✓	131041		131045	Wide	black	5×67°
	038015		101867	Medium	silver	5×38°
✓	038016	✓	101868	Medium	black	5×38°
	038021		101873	Spot	silver	5×10°
✓	038022		101874	Spot	black	5×10°

Accessories/spare parts/spare



_		
	Item no.	Designation
✓	104508	Transparent cover polycarbonate transparent
√	152996	Spare glass (assembly) polycarbonate for light unit SpotLED 24
√	104431	Protective grid V2A, for SpotLED
√	860031	Coloured filter for SpotLED set with 3 pcs.: green, red, yellow
✓	101067	Magnetic clamp 180 N, Ø 50 mm, zinc-plated, without rubber protection, H=10 mm, bore Ø 8.5 mm
✓	101068	Magnetic clamp 180 N, Ø 66 mm, rubberized, H=8.5 mm, M6 thread
✓	101069	Magnetic clamp 110 N, 43×31 mm, rubberized, H=6 mm, 2×M4 thread
√	109212	Wing screw plastic, M5×10 mm

Rod



	Item no.	Designation
	106563	Rod round V2A, Ø30, I=600 mm incl. mounting material
√	038197	Rod T-profile V2A, $30\times30\times3$ mm, $I=505$ mm for SpotLED
√	126197	Rod moulded part PA6/GF, I=280 mm

Item no. 126197

 $[\]checkmark$ From stock, offer subject to prior sale

SpotLED 230



The SpotLED 230 is used for a modern and effective lighting; in the outdoor area for gardens, facades, lighting of advertising panels, etc. In the interior used f.ex. for the room illumination (also indirectly) for workshops, workplaces, etc. mobile or fix installed. The spotlight can be operated in combination with a motion detector.

Features

- robust housing made of die cast aluminum, powder-coated gray
- bracket made of stainless steel, powder-coated gray
- works perfect even at low temperatures, no flickering
- resistant to vibrations

Technical Data

Operating voltage: 230 VAC/DC (+/-10%)

System performance: 17W
Luminous flux: 1'200 lm
Light efficiency: 70 lm/W

Light temperature:

- approx. 4'000 K (comfort white)

approx. 6'000 K (cool white)
 Colour rendering index:

 - 4'000 K
 Ra > 75

 - 6'000 K
 Ra > 70

 Operating life:
 > 50'000 h

 Material housing:
 aluminium

Housing colour: gray

Cover: 2mm polycarbonate Protection category: IP66

Protection class:

Temperature range: $-30^{\circ}\text{C to } + 50^{\circ}\text{C}$ Dimensions (L×W×H): $166 \times 89 \times 76 \,\text{mm}$

Weight: approx. 1.4kg (incl. cable)



SpotLED 230 on rod

Over temperature protection

Temperature of the LEDs is monitored. If temperature reaches a specified maximum LED temperature, brightness will be automatically reduced. If temperature decreases under the maximum specified LED temperature brightness will be adjusted to the set value.

Dimming

The spotlight can be dimmed with most of common phase angle control dimmers.

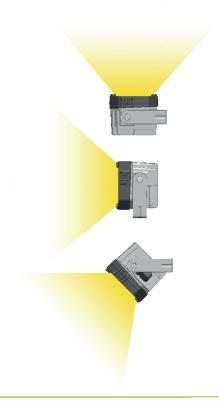
Light Colours

Standard light colours are cool white (approx. $6'000\,\mathrm{K}$) and comfort white (approx. $4'000\,\mathrm{K}$).

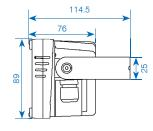
Optics

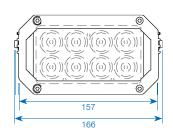
3 different, optics Spot, Medium and Wide are available.

Types of mounting



Dimensions









SpotLED 230 as outside illumination of municipal buildings



SpotLED 230V facade lighting

	Comfort	white	approx.	4'000	K
_	000400	0 11	ED 000	4 - 3 \ A /	410

√	860169	SpotLED 230-17W, 4'000 K, Spot, IP66 incl. feed-in cable black 5 m, 3×1mm ² T12
✓	860170	SpotLED 230-17W, 4'000 K, Medium, IP66 incl. feed-in cable black $5\mathrm{m}$, $3\times1\mathrm{mm}^2$ T12
√	860171	SpotLED 230-17W, 4'000 K, Wide, IP66

Cool white approx, 6'000 K

	0001 1111	essi wiits approxi sessit			
√	860172	SpotLED 230-17W, 6'000 K, Spot, IP66 incl. feed-in cable black 5 m, 3×1 mm ² T12			
√	860173	SpotLED 230-17W, 6'000K, Medium, IP66 incl. feed-in cable black 5 m, 3×1 mm ² T12			
√	860174	SpotLED 230-17W, 6'000 K, Wide, IP66 incl. feed-in cable black 5 m, 3×1 mm ² T12			



SpotLED 230V

For permanent installation, disconnect the plug, bring the cable to the required length and connect it directly.

	Accesso	Accessories/spare parts				
√	110743	Pedestal complete for SpotLED 230				
		incl. wingnuts, spacers, protective caps				
	110922	Wing screw plastic, M5×25 mm for SpotLED 230				
	111096	Protective caps plastic for holderprotection SpotLED 230				
√	126197	Rod moulded part PA6/GF. I=280 mm				

Special features



This type of mounting is not suitable for outdoor areas (pressure compensation seal).

 \checkmark From stock, offer subject to prior sale



SpotLED 230V Indoor riding arena

ApolloLED 2N







This product is used for the mobile illumination of large areas and/or intensive spatial lighting. Many uses also include the illumination of sports areas, such as ski slopes/cross-country ski trails and similar.

Features light

- light all around at higher light point
- glass guard is protectet by smaller diameter
- replacement of heat loss: The fan sucks the ambient air and generates an airflow through the lamp
- the air in- and outlet are at the bottom of the lamp
- switchable to 180° raditation

Technical data

Input voltage: 100-277 VAC

System performance:

- 50% illuminated: 220W

- 100% illuminated: 440W

Luminous flux: 53'760 Im

Luminaires: 896×0.5 W SMD-LED

 LED power:
 122 lm/W

 Light colours:
 5'000 K

 CRI:
 Ra>80

Operating life: L70/B10 >50'000h

Protection category: IP44
Protection class: I

Operating range of temperature: $-25^{\circ}\text{C} \text{ to } +45^{\circ}\text{C}$

Diameter Ømm:208 mmLength with suspension device:900 mmMax. tripod diameter:38 mmWeight light:11 kgMounting height:3.5 mIllumination area:>700 m²

Technical data transport case

Is offered completely with flight case.

Length:1'180 mmWidth:280 mmHeight:300 mmUnladen weight:8.6 kg

Technical data tripod

An appropriate tripod is required to ensure optimum handling.

Height min.: 1'670 mm
Height max.: 3'700 mm
Diameter of legs extended: 1'280 mm
Maximum load: 30 kg
Weight: 21.4 kg



	Item no.	Designation	
√	246988	ApolloLED 2N, 230V/896×0.5W, incl. power supply 5 m 3×1.5 mm², plug T13, incl. transport case	
✓	800211	ApolloLED 2N, 230V/896×0.5W, excl. power supply and transport case	

		Accessories/spare parts			
•	✓	102009	Tripod, steel chromatised, h=max. 3.7 m, with crank winch, max load 30 kg, tube ø38 mm		
•	/	800444	Power supply $5 \mathrm{m}3\times1.5\mathrm{mm}^2$, plug T13		
		800445	Power supply 10m 3×1.5 mm ² , plug T13		
•	/	330938	Transport case (Flight Case) black		





✓ From stock, offer subject to prior sale



ApolloLED ECO





This product is used for the mobile illumination of large areas and/or intensive spatial lighting. Many uses also include the illumination of sports areas, such as ski slopes/cross-country ski trails and similar.

Features

- very powerful lighting
- robust design illuminant cannot splinter or break
- the air in- and outlet are at the bottom of the lamp
- operation with permanent forced ventilation for high durability
- also usable as suspended lamp (without tripod)
- over-temperature circuit-breaker with independent reactivation
- full power immediately after switching on
- no preheating time, no cooling time
- operation with integrated power supply unit
- light all around at higher light point

Technical data

Input voltage: 100-277VAC
System performance: 307.5W
Luminous flux: 32'321 lm
LED power: 100 lm/W incl. fan

Light colours: 5'000 K CRI: 5'000 K

Operating life: L70/B10 >50'000 h

Protection category: IP44
Protection class: I

Operating range of temperature: -25°C to +50°C

Measurements L×D: 600×208 mm

Max. tripod diameter: 38 mm

Veight: 7.5 kg

Utilisation height: 2.7 m

Illumination area: >600 m²

Technical data transport bag

Is offered completely with transport bag.

 $\begin{array}{ll} \mbox{Dimensions (L}{\times}\mbox{D)} \colon & 650{\times}210\,\mbox{mm} \\ \mbox{Weight:} & 0.3\,\mbox{kg} \end{array}$

Technical data tripod

An appropriate tripod is required to ensure optimum handling.

Height min.: 1'670 mm
Height max.: 3'700 mm
Diameter of legs extended: 1'280 mm
Maximum load: 50 kg
Weight: 9.4 kg

	Item no.	Designation
√	184857	ApolloLED ECO, 230 V, 300 W, 32'321 lm incl. feed-in cable 5 m 3×1.5 mm ² , plug T13, incl. transport bag

	Accesso	Accessories/spare parts				
√	184858	Tripod, steel/alu powder-coated, h=max. 2.4 m, with crank winch, max load 50 kg, tube ø35 mm				
	184860	Transport bag 650×210 mm				
	184862	Tripod mount 0-45°				
✓	800444	Connection cable 5 m 3×1.5 mm², plug T13				
	800445	Connection cable 10 m 3×1.5 mm ² , plug T13				







or subject to prior calc




DeltaLUXX Implenia Oberentfelden



BetaLUX)



HPL 1'350W Ski lift Freistadt



ApolloLED ski slope lighting Eischoll



BetaLUXX Implenia Oberentfelden



HPL 900W 1350W Nonner Stadion Bad Reichenhall



PrimaLED LED 2 floodlight







The proven concept of the PRIMA is now available with the innovative LED technology. With this lighting system you benefit from all the LED technology advantages!

The PrimaLED is a technically sophisticated, professional light with excellent light output, low heat generation and low energy consumption.

This working lamp guarantees optimised floodlighting with glare-free, evenly distributed light. It also offers various setup options for any application: hanging, lying or standing!

Product properties

- full light flux available immediately
- low energy consumption with a high light yield
- minimal temperature development
- extremely switching-resistant (>1 million)
- maintenance-free
- no UV/IR radiation
- yellow housing made from impact-resistant polycarbonate with black rubber edges providing shock and impact protection
- carrying handle also serves as a support which, when engaged, moves the lights to the desired position
- satinated bulb cover made from Makrolon: shock and impact resistant, seals housing to make it water- and dust-proof
- luminary with reduced surface temperature for a usage in fire risk industrial establishments

Technical data

Operating voltage: 230VAC/24V AC/DC

System performance: 25.2W
Luminous flux: 4'200 lm
Light efficiency: 165 lm/W
Light temperature: 4'000 K
Colour rendering index: Ra > 80

Operating life: L70/B10 80'000 h
Protection class: I (230 V with socket)
II (230 V without socket)

III (230 V without socket)
III (24 V) (20 - 28 V AC/DC)
IP65 (without socket)

Protection category: IP65 (without sock IP54 (with socket)

Impact resistance: IK08

Power supply: mains connection
Temperature range: -20° C to +40° C

Weight: 3.1 kg

Dimensions (W×H×D): $305\times295\times110 \,\text{mm}$



IP55



230 VAC, with built-in socket

230357 PrimaLED 2, 230 V/25.2 W, 4'200 lm, excl. feed-in cable with built-in socket T13

✓ 228219 PrimaLED 2, 230V/25.2W, 4'200 Im, incl. feed-in cable 5 m, 3×1.0 mm², T13 with built-in socket T13

✓ 228220 PrimaLED 2, 230V/25.2W, 4'200Im, incl. feed-in cable 10 m, 3×1.0 mm², T13 with built-in socket T13





IP65



230 VAC, without built-in socket

M20, without socket

without built-in socket

√	228221	PrimaLED 2, 230V/25.2W, 4'2001m, incl. feed-in cable 5 m, 2×1.0 mm ² , T11 without built-in socket
√	228222	PrimaLED 2, 230V/25.2W, 4'2001m, incl. feed-in cable 10 m, 2×1.0 mm², T11 without built-in socket

870015 PrimaLED 2, 230 V / 25.2 W, 4 / 200 lm, excl. cable,





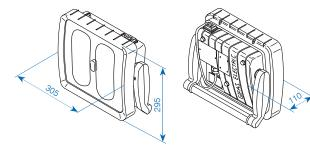
IP65



24 VAC/DC

	210261	PrimaLED 2, 24V/25.2W, 4'200 lm, incl. feed-in cable 5 m, 2×2.5 mm², CEE16/2 without built-in socket
	210262	PrimaLED 2, 24V/25.2W, 4'200 lm, incl. feed-in cable 10 m, 2×2.5 mm², CEE16/2 without built-in socket
√	870016	PrimaLED 2, 24V/25.2W, 4'200 lm, IP65 without feed-in cable. M20

Dimensions



[✓] From stock, offer subject to prior sale

PrimaLED 2 accessories



Ceiling mounting
Ceiling bracket (screw fixing):

✓ Item no. 045188





Wall mounting
Wall bracket (screw fixing):
✓ Item no. 045184





Magnetic holder Magnetic holder for wall or ceiling mounting: ✓ Item no. 045174





PRIMA with 3-Point-mounting plate V2A, horizontally and vertically adjustable: Item no. 106193 and 106194



PRIMA panel light finished with 3 ring bolts (for chain, mount etc. provided by customer 3×Item no. 047704)



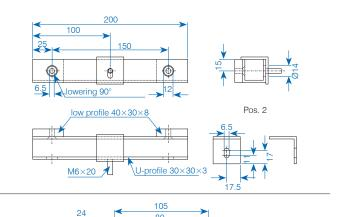


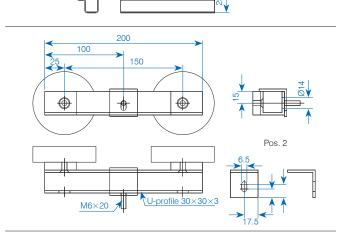
Use on tripod attachement Tripod:
✓ Item no. 010586

Tripod attachement for one lamp: ✓ Item no. 045185

Tripod attachement for two lamps: ✓ Item no. 045187

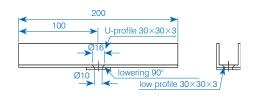




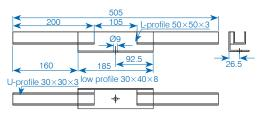




✓ Item no. 045185



✓ Item no. 045187



 \checkmark From stock, offer subject to prior sale









DESIGNED, DEVELOPED and PRODUCED by GIFAS

- hugely efficient at up to 150 lm/W
- revolutionary PTFE surface coating
- flexible in terms, light colour and output
- manufactured using top-quality components
- 5-year guarantee

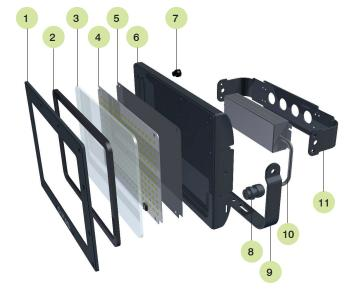
The AlphaLUXX floodlight is 100% Made in Germany. During the development, great emphasis was placed on the quality of the components, coupled with excellent efficiency.

Individual customer requests regarding performance variants, front panels, supply cable lengths and special colour designs can be realised on request.

Main features

- robust housing made of corrosion-resistant die-cast aluminium (alloy: 230 D)
- dirt-resistant PTFE surface coating, suitable for the food industry
- 5 mm toughened glass, PC panel also available
- custom-made U-profile seal surrounding all sides
- durable, heat-conducting film for lasting, reliable dissipation of heat from the LED board
- low heat generation thanks to the latest LED technology
- pressure compensation element for extreme temperature fluctuations
- full luminous flux is available instantly after switching on
- low energy consumption with high light output
- maintenance-free
- wide operating temperature range (up to 60°C)
- no UV/IR radiation
- vibration-resistant
- many accessories available from stock

Set up



- 1. Die-cast aluminium frame
- 2. U-profile silicon seal
- 3. Front panel (ESG or PC)*
- 4. LED board
- 5. Heat conducting film
- 6. Die-cast aluminium housing
- 7. Pressure compensation element
- 8. Screwed cable gland
- 9. Mounting bracket
- 10. Power supply
- 11. Power supply bracket
- * ESG = Toughened safety glass PC = Polycarbonate

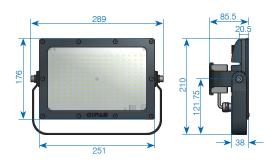
AlphaLUXX 25/40/60





Measurements















25.4W/40W/60W Luminous flux frosted glass: 3'365 lm/5'152 lm/7'322 lm

Luminous flux clear glass:

Light colour: 4'000 K/5'000 K Light source SMD-LEDs Colour rendering index: Ra >80

Operating life: [L70/B10] > 80'000 h

Protection category: IP65

Dimming: optional DALI

Operating range of temperature:

- AlphaLUXX 25: -30°C to +60°C -30°C to +55°C

Max. surface temperature: +90°C (suitable for use in industrial

premises with fire hazards),

D rating label

Cover: 3 mm, (versions available

transparent or frosted)

Weight: Measurements (L \times W \times H): 289×176×85.5 mm

PTFE-coated, suitable for the food Housing surface:

black

Connection: 1 m connection cable,

 $3\times1.5\,\text{mm}^2\text{H07RN}$

Certification: ENEC, CE suitable for IFS

(International Featured Standard)

Operating voltage: 100-277 VAC (50/60 Hz) System performance:

132 lm/W/128 lm/W/122 lm/W LED power:

Beam angles: 120°

Protection class:

- AlphaLUXX 40: - AlphaLUXX 60: -30°C to +50°C

approx. 2.7 kg

Housing: Die-cast aluminium

industry

Housing colour:

AlphaLUXX on floor stand

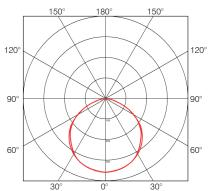
228340 AlphaLUXX 60, 5'000 K, 230 VAC, 7'322 lm, IP65, frosted, connection cable 5 m, 3×1.5 mm², T13 mounted of the floor stand

Consists of item no. 860956 and 179727.

Accessories AlphaLUXX 25/40/60 Floor stand ALU, powder coated black 179727

for AlphaLUXX 25-60 Tripod standard 010586 h=1.5-3.5m

Light distribution curve



Standard assortment frosted glass

	4'000 K*		5'000 K**	Designation
√	860962	√	860961	AlphaLUXX 25, 100-277 VAC, 3'365 lm, IP65 1 m connection cable 1 m, 3×1.5 mm ²
√	860960	√	860959	AlphaLUXX 40, 100-277 VAC, 5'152 lm, IP65 1 m connection cable 1 m, 3×1.5 mm ²
√	860957	√	860956	AlphaLUXX 60, 100-277 VAC, 7'322 lm, IP65 1 m connection cable 1 m, 3×1.5 mm ²

Special executions

Floodlight AlphaLUXX 60, 5'000 K, dimmable 800494 DALI, 230 VAC, clear glass, 1 m cable

Standard assortment clear glass

	•			
	5'000 K**	Designation		
✓	860958	AlphaLUXX 60, 230 VAC, 7'712 lm, IP65		
		1 m connection cable 1 m, 3×1.5 mm ²		

4'000K = 4'000 Kelvin, light colour comfort white

5'000K = 5'000 Kelvin, light colour cool white





AlphaLUXX 80/100/120









 $150 \, lm/W/148 \, lm/W/146 \, lm/W$







Technical data

Light efficiency:

 Operating voltage:
 100-277VAC (50/60 Hz)

 System performance:
 86W/111 W/128 W

 Luminous flux clear glass:
 12'801 lm/16'432 lm/18'636 lm

 Luminous flux frosted glass:
 11'540 lm/14'052 lm/16'461 lm

Light colour: 4'000 K/5'000 K (3'000 K on request)
Light source SMD-LEDs
Colour rendering index: Ra > 80
Beam angles: 60°/90°/120°

Operating life: [L70/B10] > 80'000 h
Protection category: IP65
Protection class: I

Dimming: optional DALI

Operating range of temperature:

AlphaLUXX 80: -30°C to +60°C
 AlphaLUXX 100: -30°C to +55°C
 AlphaLUXX 120: -30°C to +50°C

Max. surface temperature: +90°C (suitable for use in industrial

premises with fire hazards),

D rating label

Cover: toughened glass, 5 mm (versions

available transparent or frosted) optional PC, impact-resistant

plastic cover, 5 mm approx. 7.0 kg

Weight: approx. 7.0 kg
Measurements (L×W×H): 389×252×106.5 mm
Housing: Die-cast aluminium

Housing surface: PTFE-coated (susitable for the

food industry)

Housing colour: black

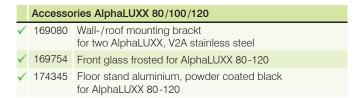
Connection: 1 m connection cable,

3×1.5 mm² H07RN

Certification: ENEC, CE, suitable for IFS

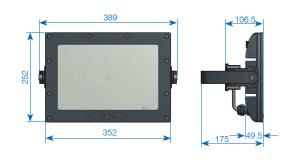
(International Featured Standard)

Other versions on request (e.g. 3'000 K, ball-impact resistant according to DIN VDE 0710-13)

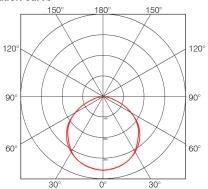


✓ From stock, offer subject to prior sale

Measurements



Light distribution curve



Standard range clear glass and frosted glass

	Cear glass			000		Frosted glass	Designation
		4'000 K*		5'000 K**		5'000 K**	
,	/	860965	✓	860964	✓	860963	AlphaLUXX 80, 230 VAC, IP65, connection cable 1 m $3\times1.5\text{mm}^2$
1	/	860968	✓	860967	√	860966	AlphaLUXX 100, 230 VAC, IP65, connection cable 1 m $3\times1.5\text{mm}^2$
1	/	860973	✓	860972	√	860969	AlphaLUXX 120, 230 VAC, IP65, connection cable 1 m $3\times1.5\text{mm}^2$

^{* 4&#}x27;000 K = 4'000 Kelvin, light colour comfort white ** 5'000 K = 5'000 Kelvin, light colour cool white

		Special	Special executions		
Ī		800480	Floodlight AlphaLUXX 120, 5'000 K, dimmable DALI, 230 VAC, clear glass, 1 m cable		
	✓	860970	AlphaLUXX 120, for Internation Food Standard, glass polycarbonate, 230 VAC, 5'000 K, 18'636 lm, IP65, connection cable 1 m, 3×1.5 mm ²		
	√	800069	AlphaLUXX 120, for motor vehicle sector, 20-48 VDC, clear glass, 5'000 K, 18'636 lm, P65 connection cable 5 m, 2 × 2 5 mm ²		

AlphaLUXX «mobile»



Measurements



Technical data

Operating voltage: 100-277 VAC (50/60 Hz)

System performance: 128W Luminous flux: 18'636 lm Light efficiency: 146 lm/W Light colour: 5'000 K Light source: SMD-LEDs Ra >80 Colour rendering index: Beam angles: 120° Operating life: > 80'000 hProtection category: IP65 Protection class:

Operating range of temperature: -30°C bis +50°C

Max. surface temperature: $+90^{\circ}$ C (suitable for use in industrial

premises with fire hazards), D rating

i label

Cover: toughened glass, 5 mm (versions avai-

lable transparent)

optional PC, impact-resistant

plastic cover, 5 mm

Weight: approx. 7.0 kg
Measurements (L×W×H): 463×423×439 mm
Housing: Die-cast aluminium
Housing surface: PTFE-coated

Housing colour: black
Connection: 1 m con

1 m connection cable, 3×1.5 mm² H07RN

Certification: ENEC, CE suitable for IFS

(International Featured Standard)

Other versions on request.

The high-power AlphaLUXX spotlight is delivered with a standard mounting bracket. For optimal use in different applications GIFAS developed a stand with mounting plug. This allows a simple and quick installation on a tripod. The stand also provides a second benefit by simply being able to be placed on the floor.

The angle of the AlphaLUXX can be adjusted later-ally using two star knobs. In addition, an integrated cable drum for the cable prevents any tripping hazard.



AlphaLUXX «mobile» with frame (prepared for tripod)

	Item no.	Designation
	228178	AlphaLUXX 120, with frame V2A IP65, connection cable 8 m 3×1.5 mm² T13
√	228207	AlphaLUXX 120, with frame V2A IP65, connection cable 5 m 3×1.5 mm² T13

✓ From stock, offer subject to prior sale



Overview of combination possibilities of Alpha-LUXX on tripod

Overview of combination p				
AlphaLUXX – mobile spotlight complete including stand	tripod		adapter	
_	Ø 24 mm			
	Tripod existing army, civil protection		Not necessary (plug Ø 24 mm fits on stand)	
✓ Item no. 228207	by customer			
	Ø 30 mm		Sleeve Ø31 mm for tripod Ø30 mm	
	Tripod zinc-plated, Heavy execution (for uneven ground)		Aluminium adaptor sleeve with star knob	
✓ Item no. 228207	✓ Item no. 190592	, <u> </u>	✓ Item no. 172383	
	Ø 38 mm		Sleeve Ø 40 mm for tripod Ø 38 mm	
	Tripod steel with crank handle		Aluminium adaptor sleeve with star knob	
✓ Item no. 228207	✓ Item no. 102009		✓ Item no. 172384	-
	Ø 30 mm	4	Sleeve Ø31 mm for tripod Ø30 mm	
	Tripod zinc-plated, version «Fire brigade»		Aluminium adaptor sleeve with star knob	
✓ Item no. 228207	✓ Item no. 172088		√ Item no. 172383	
AlphaLUXX – Spotlight	tripod		adantar	
standard types	anpou		adapter	
standard types	Ø 24 mm		Plug Ø24mm for tripod Ø24mm	
standard types				
	Ø 24 mm Tripod existing		Plug Ø24mm for tripod Ø24mm	
Amount	Ø 24 mm Tripod existing army, civil protection		Plug Ø24mm for tripod Ø24mm Aluminium adaptor plug	
Amount	Ø 24 mm Tripod existing army, civil protection by customer		Plug Ø24mm for tripod Ø24mm Aluminium adaptor plug ✓ Item no. 170721	
f.e. ✓ Item no. 860972	Ø 24 mm Tripod existing army, civil protection by customer Ø 30 mm Tripod zinc-plated, Heavy execution		Plug Ø24mm for tripod Ø24mm Aluminium adaptor plug ✓ Item no. 170721 Sleeve Ø31 mm for tripod Ø30 mm Aluminium adaptor	
f.e. ✓ Item no. 860972	Ø 24 mm Tripod existing army, civil protection by customer Ø 30 mm Tripod zinc-plated, Heavy execution (for uneven ground)		Plug Ø24mm for tripod Ø24mm Aluminium adaptor plug ✓ Item no. 170721 Sleeve Ø31 mm for tripod Ø30mm Aluminium adaptor sleeve with star knob	
f.e. ✓ Item no. 860972 f.e. ✓ Item no. 860972	Ø 24 mm Tripod existing army, civil protection by customer Ø 30 mm Tripod zinc-plated, Heavy execution (for uneven ground) ✓ Item no. 190592		Plug Ø24mm for tripod Ø24mm Aluminium adaptor plug ✓ Item no. 170721 Sleeve Ø31 mm for tripod Ø30mm Aluminium adaptor sleeve with star knob ✓ Item no. 172383	
f.e. ✓ Item no. 860972 f.e. ✓ Item no. 860972	Ø 24 mm Tripod existing army, civil protection by customer Ø 30 mm Tripod zinc-plated, Heavy execution (for uneven ground) ✓ Item no. 190592 Ø 38 mm Tripod steel		Plug Ø24mm for tripod Ø24mm Aluminium adaptor plug ✓ Item no. 170721 Sleeve Ø31 mm for tripod Ø30 mm Aluminium adaptor sleeve with star knob ✓ Item no. 172383 Sleeve Ø40 mm for tripod Ø38 mm Aluminium adaptor	
f.e. ✓ Item no. 860972 f.e. ✓ Item no. 860972	Ø 24 mm Tripod existing army, civil protection by customer Ø 30 mm Tripod zinc-plated, Heavy execution (for uneven ground) ✓ Item no. 190592 Ø 38 mm Tripod steel with crank handle		Plug Ø24 mm for tripod Ø24 mm Aluminium adaptor plug ✓ Item no. 170721 Sleeve Ø31 mm for tripod Ø30 mm Aluminium adaptor sleeve with star knob ✓ Item no. 172383 Sleeve Ø40 mm for tripod Ø38 mm Aluminium adaptor sleeve with star knob	
f.e. ✓ Item no. 860972 f.e. ✓ Item no. 860972	Ø 24 mm Tripod existing army, civil protection by customer Ø 30 mm Tripod zinc-plated, Heavy execution (for uneven ground) ✓ Item no. 190592 Ø 38 mm Tripod steel with crank handle		Plug Ø24mm for tripod Ø24mm Aluminium adaptor plug ✓ Item no. 170721 Sleeve Ø31 mm for tripod Ø30 mm Aluminium adaptor sleeve with star knob ✓ Item no. 172383 Sleeve Ø40 mm for tripod Ø38 mm Aluminium adaptor sleeve with star knob ✓ Item no. 172384	
f.e. ✓ Item no. 860972	Ø 24 mm Tripod existing army, civil protection by customer Ø 30 mm Tripod zinc-plated, Heavy execution (for uneven ground) ✓ Item no. 190592 Ø 38 mm Tripod steel with crank handle ✓ Item no. 102009 Ø 30 mm Tripod zinc-plated,		Plug Ø24mm for tripod Ø24mm Aluminium adaptor plug ✓ Item no. 170721 Sleeve Ø31 mm for tripod Ø30mm Aluminium adaptor sleeve with star knob ✓ Item no. 172383 Sleeve Ø40mm for tripod Ø38mm Aluminium adaptor sleeve with star knob ✓ Item no. 172384 Sleeve Ø31 mm for tripod Ø30 mm Aluminium adaptor	

 $[\]checkmark$ From stock, offer subject to prior sale



Production AlphaLUXX



Illumination AlphaLUXX on a stand



Illumination AlphaLUXX ARA Morgental



Illumination AlphaLUXX



Illumination AlphaLUXX ARA Morgental



Illumination AlphaLUXX during firefighter



DeltaLUXX













Technical data

Operating voltage: 100-277 VAC (50/60 Hz) System performance: 95-270W Luminous flux: 16'400 - 40'230 lm Light colour: 5'000 K Light source: SMD-LEDs Colour rendering index: Ra > 80 Beam angles: ~30°/~60°/~120° LED-Operating life: [L70/B10] > 80'000h

Protection category: IP65
Protection class: I

Dimming: optional DALI

Operating range of temperature

- 90-170: -30°C to +60°C - 200: -30°C to +55°C - 240-250: -30°C to +50°C

Max. surface temperature: +90°C (suitable for use in industrial

premises with fire hazards),

D rating label

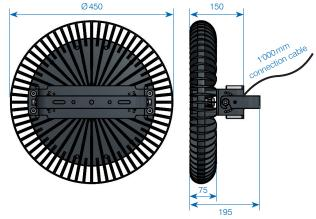
Cover: 3 mm toughened glass (Vision) or

Weight: approx. 9.5 kg
Measurements (Ø×H): 450×195 mm
Housing: Die-cast aluminium
Housing surface: PTFE-coated

Housing colour: black

Certification: ENEC, CB, CE, D rating label

Measurements



Properties

- robust housing made of corrosion-resistant die-cast aluminium
- dirt-resistant PTFE surface coating
- front panel (toughened safety glass) or polycarbonate
- custom-made U-profile seal surrounding all sides
- durable, heat-conducting film for lasting reliable dissipation of heat from the LED board
- low heat generation thanks to the latest LED technology
- full luminous flux is available instantly after switching on
- low energy consumption with high light output
- maintenance-free
- wide operating temperature range (up to +60°C)
- no UV/IR radiation
- vibration-resistant
- many accessories available from stock
- various light dispersion characteristics available
- 1'000 mm connection cable

Other versions on request (e.g. 3'000 K, 4'000 K).

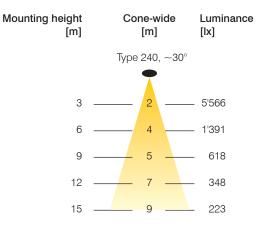


- 1. Die-cast aluminium frame
- 2. U-profile silicon seal
- 3. Front panel (toughened safety glass)
- 4. Optics
- 5. LED board
- 6. Heat conducting film
- 7. Die-cast aluminium housing
- 8. Screwed cable gland with pressure compensation function
- 9. Power supply
- 10. Power supply bracket
- 11. Mounting bracket

Range/Light distribution

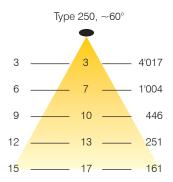
$\sim\!30^\circ$ beam angles

	Item no.	Designation
	800161	DeltaLUXX 150, 230 VAC, 5'000 K, 17'089 lm, ESG beam angles 30°, IP65, connection cable 1'000 mm
	800163	DeltaLUXX 240, 230 VAC, 5'000 K, 24'418 lm, ESG beam angles 30°, IP65, connection cable 1'000 mm



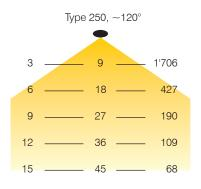
~60° beam angles

	Item no.	Designation
Ī	800406	DeltaLUXX 2 130, 230 VAC, 5'000 K, 21'400 lm, PC
		beam angles 60°, IP65, connection cable 1'000 mm
	800409	DeltaLUXX 2 250, 230 VAC, 5'000 K, 40'230 lm, PC
		beam angles 60°, IP65, connection cable 1'000 mm



~120° beam angles

	Item no.	Designation
	800288	DeltaLUXX 2 90, 230 VAC, 5'000 K, 16'400 lm, ESG beam angles 120°, IP65, connection cable 1'000 mm
√	800290	DeltaLUXX 2 130, 230 VAC, 5'000 K, 22'400 lm, ESG beam angles 120°, IP65, connection cable 1'000 mm
✓	800292	DeltaLUXX 2 170, 230 VAC, 5'000 K, 28'100 lm, ESG beam angles 120°, IP65, connection cable 1'000 mm
√	800839	DeltaLUXX 2 170, 230 VAC, 5'000 K, 28'100 lm, DALI, ESG beam angles 120°, IP65, connection cable 1'000 mm
✓	800294	DeltaLUXX 2 200, 230 VAC, 5'000 K, 32'400 lm, ESG beam angles 120°, IP65, connection cable 1'000 mm
√	800296	DeltaLUXX 2 250, 230 VAC, 5'000 K, 38'900 lm, ESG beam angles 120°, IP65, connection cable 1'000 mm
✓	800302	DeltaLUXX 2 250, 230 VAC, 5'000 K, 38'900 lm, DALI, ESG beam angles 120°, IP65, connection cable 1'000 mm



	Accessories/spare parts		
✓	179113	Safety cable 1.0 m, anti-fall protection for DeltaLUXX	
✓	168467	Plug and socket (plug/box) 2P+PE, IP68, (TeeTube)	
✓	187707	Wall mounting bracket, aluminium, black for DeltaLUXX 150-240 W	

 \checkmark From stock, offer subject to prior sale



Wide area lighting system HPL 450 W





Wide area lighting system HPL 900W



Item no. 861002





















Technical Data

Operating voltage: LED power: System performance: LED efficiency: Incide of CRI: Operating life:

LED switching capability: Protection category: Impact resistance: Protection class: MacAdam: Dimmable:

Operating range of temperature: Integrated thermal management: Max. surface temperature:

Weight:

Dimensions I×h*×w: Material housing: Housing colour: Connection:

Swivel angle of bracket:

100-240 VAC 450 W 460 W 146 lm/W

Ra>70 L80/B50 >97'000h

>1 mil IP66 IK10 3-step Yes

-20°C to +50°C

Yes

+90°C (suitable for use in industrial premises with fire hazards),

D rating label 19.2 kg

390×685×240 mm

Aluminium black

0.8 m connection cable,

with a plug and socket connection

Technical Data

Operating voltage: 100-240 VAC LED power: 900 W System performance: 920 W LED efficiency: Incide of CRI: Ra>70 Operating life: LED switching capability: >1 mil Protection category: IP66 Impact resistance:

Protection class: MacAdam: Dimmable: Yes Operating range of temperature: Integrated thermal management:

Max. surface temperature:

Weight:

Dimensions I×h*×w: Material housing: Housing colour: Connection:

Swivel angle of bracket:

*h = with bracket folded downwards

146 lm/W L80/B50 >97'000h

IK10 3-step

-20°C to +50°C

Yes

+90°C (suitable for use in industrial premises with fire hazards),

D rating label 33.3 kg

700×685×240 mm Aluminium

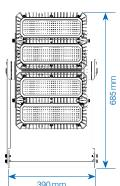
black

0.8 m connection cable.

with a plug and socket connection

270°

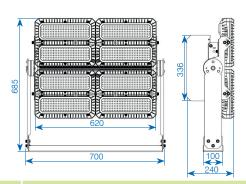
Dimensions



	● 685 mm	240 mm
\$\\\\\\\\\\\\\\\\\\\\\\\\\\\\\\\\\\\\\	<u> </u>	10 mm
390 mm		10 mm

	Item no.	Designation
√	861033	Wide area lighting system HPL 450W, 230VAC 110°, 5'700K, 57'000Im, IP66, DALI
✓	861034	Wide area lighting system HPL 450W, 230VAC, asymmetrical 130°×60°, 5'700K, 68'600 lm, IP66, DALI

Dimensions



	Item no.	Designation
√	861002	Wide area lighting system HPL 900W, 230 VAC,
		asymmetrical 130°×40°, 5'700 K, 134'000 lm, IP66,
		DALI

60° version available on request.

^{*}h = with bracket folded downwards

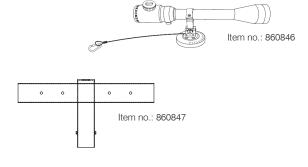
[✓] From stock, offer subject to prior sale

Wide area lighting system HPL

Wide area lighting system HPL 1350W



Item no. 861004











Technical Data

Operating voltage: 100-240 VAC LED power: 1'350 W
System performance: 1'380 W
LED efficiency: 146 lm/W
Incide of CRI: Ra>70

Operating life: L80/B50 >97'000 h

LED switching capability: >1 mil
Protection category: IP66
Impact resistance: IK10
Protection class: I
MacAdam: 3-step
Dimmable: Yes

Operating range of temperature: -20°C to +50°C

Integrated thermal management: Yes

Max. surface temperature: +90°C (suitable for use in industri-

al premises with fire hazards),

D rating label

Weight: 42.8 kg

Dimensions I×h*×w: 700×890×240 mm

Material housing: Aluminium

Housing colour: black

Connection: 0.8 m connection cable,

with a plug and socket connection

270°

*h = with bracket folded downwards

Swivel angle of bracket:

Product features

Accessories/spare parts

Modular LED light with symmetrical or asymmetrical lighting characteristics and Single LED technology.

The HPL has a low-profile construction and is black powder-coated. It is provided with a $0.8\,\mathrm{m}$ feed-in cable with a plug and socket connection for easy assembly.

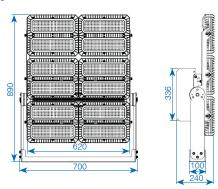
- immediate full luminous flux
- low power consumption at very high light efficiency
- minimal temperatures progression
- high switching capability (>1 mil)
- large operating temperature range: -20°C to +50°C
- no UV/IR radiation
- insensible against shocks and vibrations

Areas of application

Suitable for all areas which require extensive basic illumination.

- building site
- ski slope
- open spaces
- Industry ...

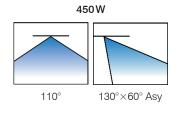
Dimensions



	Item no.	Designation	
√	861004	Wide area lighting system HPL 1'350W, 230VAC,	
		asymmetrical 130°×40°, 5'700 K, 197'600 lm, IP66, DALI	

60° version available on request.

Available beam angles



900 W / 1350 W 130°×40° Asy


•	. ,		
Accesso	ries/s	nare	narts
, 1000000	1100,0	paio	parto

	Accessories/spare parts		
✓	860846	Alignment device for HPL LED spotlights	
	860847	Pole mount bracket for pole with Ø 76 mm for HPL 900W/1350W	
	224414	Pole mount bracket for pole with \varnothing 76 mm for HPL 450 W	

✓ From stock, offer subject to prior sale

News about the assortment and specific solutions you can find on our website:

www.gifas.ch



L +41 71 886 44 44